# FROM COMPLETE FREEDOM TO THE PERFECT CIRCLE


THE WIGGLE MODULES ARE FLEXIBLE IN APPLICATION: THE SHAPE OF THE ROW LIGHTING SYSTEM CAN BE DEFINED AND ASSEMBLED ON SITE. THE LENGTH OF THE LINE CAN BE EXTENDED LIMITLESSLY. CONTINUOUS STRAIGHT LINES OF LIGHT, BEAUTIFULLY DEFINED CURVES OR CIRCLE – YOU DECIDE WHAT BEST SUITS THE SPACE. LIGHT ADAPTS ITSELF TO ARCHITECTURE FOR THE FIRST TIME.

# **WIGGLE CIRCLE**

Quick and easy installation by bending on site thanks to pre-defined angles

Easy delivery in straight form

ø1m orø3m



# WIGGLE LED RANGE

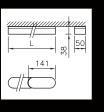








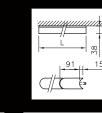
# LINE OF LIGHT, SHAPE CAN BE DEFINED ON SITE



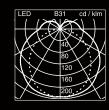
1510 mm or 2980 mm

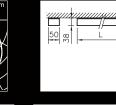
Including mounting clamps



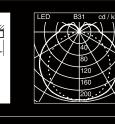


**EXTENSION** 





**CIRCLE** 



2980 mm

Incl. mechanical connectors and mounting clamps

ø 970 mm or 2930 mm


Incl. mechanical connectors and mounting clamps

Concerns all three versions: 4000 K, 3000 K, 2700–6500 K (Tunable)

Operating units included in delivery
Operating units not integrated into the housing

## **MOUNTING ACCESSORIES**









### DRILLING TEMPLATE

optional

.....

for mounting on walls and ceiling included

**MOUNTING CLAMP KIT** 

for pendant mounting optional

**WIRE CORD SUSPENSION KIT** 

Product video and further information www.regent.ch/wiggle

Subject to technical modifications.

Regent assumes no liability for printing errors.

Edition 2, June 2019







WIGGLE
MADE FOR AN IDEA.
YOURS.

Regent Beleuchtungskörper AG Dornacherstrasse 390 Postfach 139 CH - 4018 Basel T +41 61 335 51 11 F +41 61 335 52 01 info.bs@regent.ch www.regent.ch

# WIGGLE. FEEL FREE TO DESIGN THE LIGHTING LAYOUT TO SUIT YOU BEST. WE WILL NOT HOLD YOU BACK.

# AS STRAIGHT, CURVED OR CIRCULAR

Flexible line of light, shape can be defined on site

Can be adapted on site to align with the architecture

Can be formed to create a unique luminous object

Wiggle comprises 16 (32) inseparable elements which can be rotated against one another ±25° max.

# **DESIGN**

High-quality luminaires with rotatable joints for a high degree of formability

Available for surface mounting on ceilings and walls or for pendant mounting

Design by Andreas Tobler

Ceiling and wall mounted luminaire or pendant mounting

Luminous flux of luminaire: 4000 lm/1.5 m (Tunable 3500 lm/1.5 m)

Colour temperature: 4000 K, 3000 K, 2700-6500 K (Tunable)

Colour Rendering Index: CRI ≥ 80

Maintained luminous flux: L80 (B50) 50'000 h

All versions suitable for emergency lighting (DC-compatible)

Dimmable digital DALI

**TECHNICAL DATA** 

### **MOUNTING ACCESSORIES**

Wire cord suspension set, drilling template, mounting clamp set



max +25°

**MODULAR SYSTEM** 

Continuous lines of light can be assembled to create straight lines or curves of any length using the 1.5 m long fixtures.

The individual Wiggle modules can be extended to form practically unlimited lengths

# **APPLICATION AREAS**

**Office & Education:** reception rooms, counters, conference rooms

**Shop & Hospitality:** restaurants, foyers and lobbies, corridors

**EXCELLENT QUALITY OF LIGHT** 

Direct-indirect light emission, omni-directional

Highly efficient uniform spread of light




Colour temperature can be adjusted to enhance the user's feeling of well-being

Stepless change between warm white and cool white light

2 versions: control using a smartphone and the MyLights Remote app or via integration in a DALI system

<mark>0 K 6500 K</mark>





Left: Bethesda Hospital Basel, Switzerland / Right: Exhibition booth Regent Lighting